2024/05/17 11:14 1/5 Configurations

Ta	h	عا	οf	Co	nte	nts

monumeemiconfig	diffe https://labe.wiki	notyco com/doku nha	/menuincemiconfia diffs
meniiinccmiconna	diπc httpc://lanc-wiki	netvce com/doku nnr	menii nccm conπa aiπs

Last update: 2023/01/17 12:22

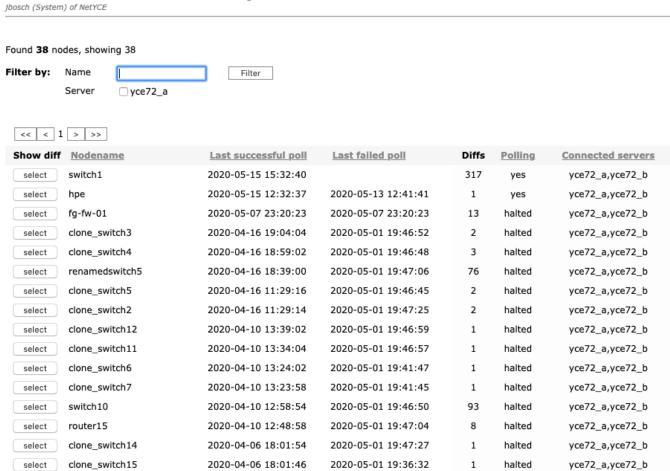
https://labs-wiki.netyce.com/ Printed on 2024/05/17 11:14

2024/05/17 11:14 3/5 Configurations

Configurations

This page gives you an overview of all nodes polled for backups

Network nodes watched by Nccm



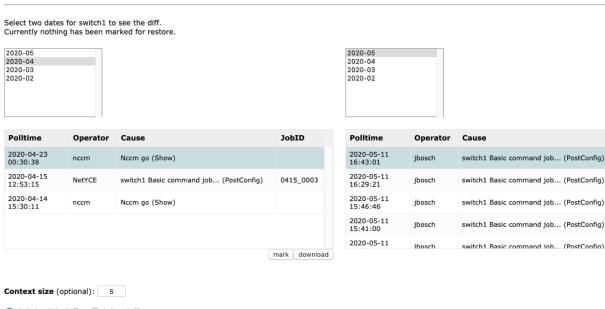
At the top you see a search option allowing you to filter based upon Nodename, in case your NetYCE setup consists of multiple frontend servers you will find a box to show only the nodes being polled by the current server.

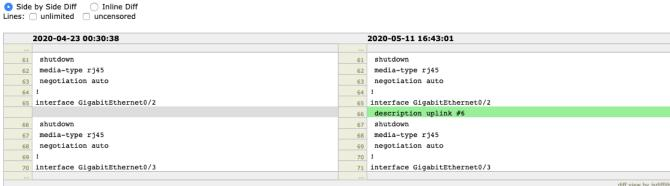
Fieldname	Description		
Show diff	when config(s) from a node are present the <i>select</i> buttons will be presented here, <i>select</i> brings up a popup with all available configs which are selectable based upon the date retrieved		
Nodename	name of the network device		
Last successful poll	the last time a successful poll has been executed		
Last failed poll	the last time a poll failed for this node		
Diffs	total number of configurations present for this node		
Polling	when the maximum amount of unsuccessful logins has been reached the node will be disabled in the poller, ifso this will be indicated here		
Connected servers	the server(s) the nodename in question is assigned to		

To view the available configurations for a node click the *Select* button next to the nodename in question which will open a seperate window showing the available configurations classified into months, first select the months to select the dates from, then select 2 dates to show the difference:

Last update: 2023/01/17 12:22

Available diff for switch1





In this case the only diff is a added description on an interface. Let's say we would like to revert the configuration to the one without the description on that interface: select the date of the configuration you would like to restore and click the *mark* button. The date of the marked configuration will be printed in bold. Note that you can un-mark this config by clicking again on the *mark* button.

Select two dates for switch1 to see the diff. Currently 2020-04-23 00:30:38 has been marked for restore.

To restore this configuration we can run a "config_restore" job pointing to the marked configuration: make sure to add the -s option with 'marked' as argument, without this argument the most recent configuration for this node will be restored.

JobID

0511_0015

0511_0013

0511_0011

0511 0009

	'poll'	select the most recent NCCM polled backup
	'marked'	select the NCCM config manually identified
('marked')		
		using the NCCM 'Config diff' tools.

From:

https://labs-wiki.netyce.com/ - Technical documentation

Permanent link:

https://labs-wiki.netyce.com/doku.php/menu:nccm:config_diffs

Last update: 2023/01/17 12:22

